# Ahead in Shore Power

# **CATALOGUE 2023**





# A tradition in innovation

# .

 $\sim$ 

<del>무</del>

## Marine

Our Shore Power connection system is the marine standard all over Europe. The MP16/32/50 boat inlets and cables are stylish and safe. Every marine product is designed to be user-friendly and still able to withstand the rigors of life at sea.

# 650 E-Mobility

Ratio Electric provides high quality AC connection and charging systems for electric and plug-in hybrid electric vehicles. All these products, such as charge stations, cables and components comply with the latest European standards.

# Industry and Office

We are an industry leading supplier of power cords, cord sets, power strips, power plugs, power connectors and other components. On request we also develop custom made power connections with required approvals.



We are well acquainted with Data centers. Ratio Electric modular solutions for power distribution and power management in 19" racks can be found all over Europe. Our complete range of Power Distribution Units (PDU's) and power cords will normally suit your needs. When required we also produce custom made specific versions in small quantities.

# **POWERED BY SIMPLICITY**

Ratio Electric develops, produces and sells electrical power connection and distribution systems. Our company is based in Holland and active throughout Europe. During half a century we gathered a huge amount of experience that is used to meet the latest demands in our markets. Doing so we built up a tradition in innovation with state of the art, reliable and affordable products. The products are delivered to OEM's or distributed by specialized wholesale companies, covering the following areas:



# **State-of-the-art** Shore Power connections

In this catalogue you will find the best products to connect your boat with the power supply from shore. Every product we make is designed to be functional, practical and able to withstand the harsh marine environment. Boatyards and yachtmen all over Europe prefer state-of-the-art shore power products from Ratio Electric.

Ratio Electric develops innovative shorepower connections and power solutions for every type of boat.

Ranging from robust cables to stainless steel inlets. We also carry a vast range of stylish, functional and safe accessories.




# **MP Shore Power system**

A waterproof, stylish and approved shore power connection system for your boat.

## **MP** series Waterproof connection system

Ratio Electric has designed the MP 16 (16A/250V), MP32 (32A/250V) and MP50 (50A/250V) system to offer a waterproof, stylish and approved shore power connection system for your boat.

The system is based on the world standard for outdoor connections (IEC 60309) and features a boat inlet and a mating connector (moulded or assembled).





## Stainless steel inlet

The MP16, MP32 and MP50 inlets are made from solid cast marine grade 316 stainless steel and include an easy locking waterproof cap.

The requirements for installation of electrical systems on craft of hull length up to 24m are specified in the ISO13297 standard. MP16, MP32 and MP50 inlets will not accept standard CEE couplers.

## **Cable connectors**

The MP16 and MP32 cable connectors are available in a moulded watertight version as well as an assembly (rewireable) type. The MP50 cable connector is only available in an assembly version. All types include a weatherproof sealing cap to ensure CE compliance.

Assembly connector

• Weatherproof marine construction

• Easy assembly

### Moulded connector

- LED power indication
- Watertight moulded construction
- 16A and 32A version



# MP16 Shore Power system 16A/250V



# 16A/250V **Stainless Steel Inlet**

- Part no. MP16-10
- Marking: CE
- Waterproof: IP56
- Solid cast 316 stainless steel

## 16A/250V **Polyamid Inlet**

- Part no. MP16-10-K
- Marking: CE
- Waterproof: IP56
- Glass filled PA6

## **MP16 Cord Sets**

- Marking: CE
- Waterproof: IP44
- PUR cable (H07BQ-F)
- Watertight moulded plug and connector
- LED power indication

## 16A/250V Connector

- Part no. MP16-110
- Marking: CE
- Waterproof: IP44
- Recommended Cable:
- H07BQ-F 3G 1,50mm<sup>2</sup> and 3G 2,50mm<sup>2</sup>

P/N	MP16 Cord Sets	Length	Max. rating
2801	MP16 Cord Set with H07BQ-F 3G 1,50mm <sup>2</sup> (PUR) Yellow cable	15m	10A
2802	MP16 Cord Set with H07BQ-F 3G 1,50mm <sup>2</sup> (PUR) Yellow cable	25m	10A
2823	MP16 Cord Set with H07BQ-F 3G 2,50mm <sup>2</sup> (PUR) Yellow cable	5m	16A
2821	MP16 Cord Set with H07BQ-F 3G 2,50mm <sup>2</sup> (PUR) Yellow cable	15m	16A
2822	MP16 Cord Set with H07BQ-F 3G 2,50mm <sup>2</sup> (PUR) Yellow cable	25m	16A



- Marking: CE
- Waterproof: IP56
- ABS chrome plated





side view

# MP32 Shore Power system 32A/250V

# MP32 Shore Power system 50A/250V

## MP 32 Cord set

- Marking: CE
- Waterproof: IP44
- PUR Cable (H07BQ-F)
- Watertight moulded plug and connector
- LED power indication



# MP 50 Cord set (assembly type)

- Marking: CE
- Watertight assembled plug and connector
- PUR Cable (H07BQ-F)
- MP50-110 Connector and 63A blue CEE plug



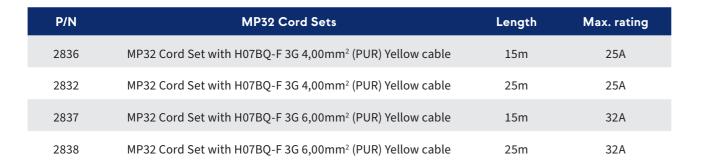
# 32A/250V Connector

- Part no. MP32-110
- Marking: CE
- Waterproof: IP44
- Recommended cable
- H07BQ-F 3G 4,00mm<sup>2</sup> and H07BQ-F 3G 6,00mm<sup>2</sup>



## 32A/250V stainless steel inlet

- Part no. MP32-10
- Marking: CE
- Waterproof: IP56
- Solid cast 316 stainless steel





front view



# 50A/250V Connector

- Part no. MP50-110
- Marking: CE
- Waterproof: IP44
- Recommended cable H07BQ-F 3G 10mm<sup>2</sup> (max. 25m)

P/N	MP50 Cord Sets	Length	Max. rating
2851	MP50 Cord Set with H07BQ-F 3G 10,00mm <sup>2</sup> (PUR) Yellow cable	15m	50A
2852	MP50 Cord Set with H07BQ-F 3G 10,00mm <sup>2</sup> (PUR) Yellow cable	25m	50A





# 50A/250V stainless steel inlet

- Part no. MP50-10
- Marking: CE
- Waterproof: IP56
- Solid cast 316 stainless steel



# AC16 Shore Power System



# Internal cable

P/N	Internal Cable	Length	Max. rating
AC16-02-1	Internal Cable H07RN-F 3G 2,50mm <sup>2</sup>	1m	20A
AC16-02-2	Internal Cable H07RN-F 3G 2,50mm <sup>2</sup>	2m	20A
AC16-02-3	Internal Cable H07RN-F 3G 2,50mm <sup>2</sup>	3m	20A
AC16-02-4	Internal Cable H07RN-F 3G 2,50mm <sup>2</sup>	4m	20A
AC16-02-5	Internal Cable H07RN-F 3G 2,50mm <sup>2</sup>	5m	20A

# Wall socket IP55

P/N	Wall Socket IP55	Max. rating
AC16-07-1	Wall Socket 1-way IP55	16A
AC16-07-2	Wall Socket 2-way IP55	16A

# AC16 Shore Power System

The Ratio Electric AC16 Power System provides a complete plug & play shore power and battery charger system for boats. The system is flexible and easy to extend or modify. All components use snap-in connections for easy installation.





# AC16 power system components

P/N	Inlet with Cord	Max. rating
AC 16-01	Stainless Steel Inlet	16A
AC 16-01-K	Polyamid Inlet	16A
AC 16-01-KX	Chrome plated Inlet	16A

P/N	Inlet with Cord	Max. rating
AC 16-03	Electrical Cabinet BASIC	1xRCBO 30mA/16A
AC 16-13	Electrical Cabinet PRO	3xRCBO 30mA/16A



# Wall socket IP56

P/N

AC16-17

AC16-18

AC16-19

P/N	
AC16-23	

10 🗲	Shore Power Catalogue 2022

# Wall socket flush

Wall Socket Flush	Max. rating
Wall Socket 1-way FLUSH white	16A
Wall Socket 1-way FLUSH black	16A
Wall Socket 1-way FLUSH brown	16A

Wall Socket IP56	Max. rating
Wall Socket IP56	16A

## Galvanic isolator

P/N	Galvanic Isolator	Max. rating
AC16-20	Galvanic Isolator	16A

# Splitter

P/N	Splitter	Max. rating
AC16-06	Splitter 1:3	16A



The AC Power System is also available as the AC16 Basic Kit (p/n AC16 BASIC). Including:

P/N	Description	
2801	Shore Power Cord Set 15m	
AC16-01	Stainless Steel Inlet with cord	
AC16-03	Electrical Cabinet	
AC16-02-1	Internal Cable 1m	
AC16-02-2	Internal Cable 2m	
AC16-07-2	Wall Socket 2-way IP55	





# **MP16 Shore Power Kit**



Complete Shore Power System for small boats. 10A/250 Vac.







# Mp16 shore power kit

- MP16 Shore Power Kit includes:
- MP16 Inlet. Stainless Steel, Polyamid or Chromed version.
- MP16 Cordset, 10A/250V, lenght 10m (p/n 2803)
- Electrical Cabinet Single

P/N	Description	
MP16-Kit	MP16 Kit Stainless Steel Inlet	
MP16-K-Kit	MP16 Kit Polyamid Inlet	
MP16-KX-Kit	MP16 Kit Chromed Inlet	

# **Electrical cabinet**

- Circuitbreaker 16A
- Earth leakage protection 30mA
- LED Power indication
- Schuko outlet
- IP65 Housing

P/N	Description
70051	Electrical Cabinet Single (1x Schuko outlet)
70052	Electrical Cabinet Dual (2x Schuko outlet)

# **Shore Power Cord Sets**



P/N

2811

2812

## Marinco compatible cord sets 16A/250V

- Moulded 3-pin CEE plug
- Moulded Marinco compatible plug
- Threaded locking ring
- Weatherproof protection cap
- LED power indication
- Marking: CE

Nema L5-30 Marinco MCP16 Cord Set



P/N	Description	Max. rating
70030	Shore Power H07BQ-F 3G 1,50mm <sup>2</sup> (PUR) Yellow cable	10A
70031	Shore Power H07BQ-F 3G 2,50mm <sup>2</sup> (PUR) Yellow cable	16A
70032	Shore Power H07BQ-F 3G 4,00mm <sup>2</sup> (PUR) Yellow cable	25A
70033	Shore Power H07BQ-F 3G 6,00mm <sup>2</sup> (PUR) Yellow cable	32A
70034	Shore Power H07BQ-F 3G 10,00mm <sup>2</sup> (PUR) Yellow cable	40A



## CEE extension cord sets 16A/250V

Length

15m

25m

Max. rating

16A

16A

- Moulded 3-pin (male) CEE plug
- Moulded 3-pin (female) CEE connector with weatherproof protection cap and LED power indication
- Marking: CE

P/N	CEE Extension Cord Sets	Length	Max. rating
2834	CEE16 Cord Set with H07BQ-F 3G 2,50mm <sup>2</sup> (PUR) Yellow cable	15m	16A
2835	CEE16 Cord Set with H07BQ-F 3G 2,50mm <sup>2</sup> (PUR) Yellow cable	25m	16A

Marinco Compatible Cord Sets

MCP16 Cord Set with H07BQ-F 3G 2,50mm<sup>2</sup> (PUR) Yellow cable

MCP16 Cord Set with H07BQ-F 3G 2,50mm<sup>2</sup> (PUR) Yellow cable



# Shore Power Cable

Ratio Electric uses PUR (H07BQ-F) cable for all its cord sets. The same cable can also be supplied on 50m rings. PUR cable offers the best available features for boat owners.

# Shore Power cable 50m ring

- Good resistance to oil and other chemicals
- Extremely robust and noted for its good tear and abrasion resistance
- Suitable for outdoor use and resistant to UV
- radiation, ozon and oxygen
- Approval: KEMA
- Marking: H07BQ-F

# **Outlet Socket IP56**

Schuko outlet socket for exterior applications.

# Socket IP56

- Part no.: MP16-230
- Material: solid cast 316 stainless steel
- Waterproof: IP56
- Marking: CE
- Rating: 16A/230V

The Schuko socket is a high quality in-wall outlet designed for outdoor use. The high-gloss polished stainless steel cap and flange garanty a long lasting stylish look.

When the bayonet cap is closed the outlet is protected against water ingress (IP56).



# Socket IP56SQ

## 16A/250V **Stainless Steel Inlet**

- Part no. MP16-10
- Marking: CE
- Waterproof: IP56
- Solid cast 316 stainless steel



<sup>r</sup>atio





Shore Power Catalogue 2022 🖌 17

# **Shore Power Accessoires**

Loose power cords on the dock and on the deck can create dangerous situations. The Shore Power Cord Clips from Ratio Electric helps you to increase safety on and around your boat.

## Shore Power cord dock clip

- Use on the edge of the dock or deck
- Keeps Powercords organised and out of the water
- Packaged as a set of 6 clips with stainless steel mounting screws
- Easy to install



+ For cable H07BQ-F 3G 2,50  $mm^2\,p/n$  70041



# Shore Power cord rail clip

- p/n 70038
- Keeps your Power cord from the deckEasy clip on tube or wire rails
- Packaged as set of 6 clips
- For 16A cords



## Organiser bag






# Splitter Cord Set CEE 16A/250V



Part no. 70024 Length 0,50m

Adapter Cord Set 16A to 32A/250V



Part no. 70035Length 0,50m

# Adapter Cord Set 16A/250V



- Part no. 70022
- Length 0,30m

## Adapter Cord Set 16A/250V



- Part no. 70026
- Length 0,30m

# Adapter Cord Set 32A 3-phase to single phase



- Part no. 70036
- Length 0,50m

# Ahead in Shore Power CATALOGUE 2023

While Shore Power solutions are still developing, we would welcome your comments and ideas on any adaptations to our excisting products as well as your useful suggestions for possible new products. Please send your comments to: info@ratio.nl



Ratio Electric B.V. Ambachtsstraat 12, Nijkerk (NL) +31 (0)33 2452360

info@ratio.nl www.ratio.nl

POWERED BY SIMPLICITY